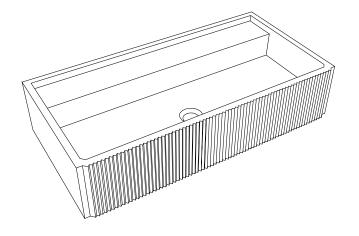
FORMED / concrete basins

Elba (A2)

Product Image



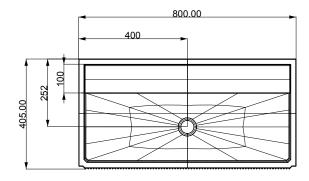
Product Description


- Exterior dimensions 800x405x175mm.
- ◆ Bowl 760x260x100mm.
- Walls 20mm.
- Wall or surface mounted.
- Available with or without wall brackets.
- Suitable for wall or surface mounted tap.
- Rear fixed shelf 100mm depth for soaps and accesso-
- Brackets to be securely fixed to suitable support wall.
- Brackets to be set 15-20mm behind finished wall surface.
- Custom steel vanity frames available.
- Weight 50 kg

Finishes Available

Available in our full range of colours.

Technical Drawing







Product Care

- Our finishes can be delicate and require both drying after use as well as careful & regular cleaning routines.
- Normal cleaning should only be done with mild liquid soap in warm water, applied with a soft cloth
- Mineral build-up can be removed with warm water, applied with a microfibre cloth and then rinsed.
- Periodic application of wax or polish will help reduce mineral based standing water marks.
- Cleaning products containing bleach or solvents should NOT be used as this can permanently discoulour the concrete and damage the sealant.
- Abrasive cleaning materials should <u>NOT</u> be used.
- Periodically apply polish/wax as specified in the care instructions to maintain appearance.
- Alternatively the surface can be re-oiled in place of periodic wax / polish applications using our Eco-Sealant based on plants and vegetable oils. Contact us to discuss your requirements.